

Results from 2010 running DQ tools used by the TRT

Data Quality: ID subsystems

ID global / alignment Cooperation of ID subsystems

DQ Defects Database

Outlook

ID Data Quality: TRT, ID global and the interplay of the subsystems

Steffen Schaepe

Physikalisches Institut Universität Bonn





Ringberg Castle, January 17, 2011



Results from 2010 running DQ tools used by the TRT

Data Quality: ID subsystems

ID global / alignment Cooperation of ID subsystems

DQ Defects Database

Outlook

ID Data Quality: TRT, ID global and the interplay of the subsystems

TRT Data Quality

- Results from 2010 running
- DQ tools used by the TRT
- Data Quality: ID subsystems
 - ID global / alignment
 - Cooperation of ID subsystems



4 Outlook



Results from 2010 running DQ tools used by the TRT

Data Quality: ID subsystems ID global / alignment

ID subsystems

DQ Defects Database

Outlook

TRT DQ results from 2010 running

- Rule of thumb: TRT is green ;)
- Only one Lumiblock red during pp running
- ... due to "human error"
- Problems with the gas mixture at the beginning of the year turned out to be recoverable after recalibration
- At the beginning of the HI running TRT was turned off in the reconstruction due to a communication problem
- After reprocessing with TRT enabled all HI runs could be flagged green

 $\Rightarrow 100\%$ data taking efficiency! Many Thanks to the whole TRT team!



Results from 2010 running DQ tools used by the TRT

Data Quality: ID subsystems ID global / alignment Cooperation of ID subsystems

DQ Defects Database

Outlook

Problems observed in 2010

Wrong gas mixture Due to broken parts in the gas system, will hopefully not happen again TRT turned off in reconstruction Due to confusion at the beginning of HI running

Problems with HV Only relevant for DQ if large parts of the detector affected (this was the one LB red)

Broken components in the readout chain Happen from time to time but do not impose a serious problem to the DQ (small regions affected)

Byte stream errors Problem in early running w/o stable beams, fixed by the beginning of collision data taking



Some examples of TRT DQ plots

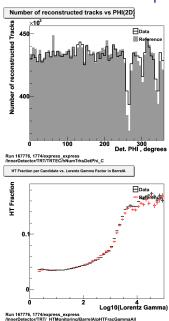
TRT Data Quality

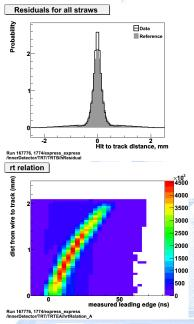
Results from 2010 running DQ tools used by the TRT

Data Quality: ID subsystems ID global / alignment Cooperation of

DQ Defects Database

Outlook



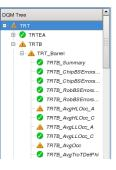




Data Quality: ID subsystems ID global / alignment Cooperation of ID subsystems

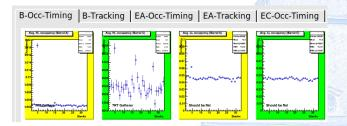
DQ Defects Database

Outlook



$\mathsf{D}\mathsf{Q}$ tools used by the $\mathsf{T}\mathsf{R}\mathsf{T}$

- Heavily rely on standard tools for both online and offline DQ
 - DQMF / DQMD
 - OHP
 - HAN / Web display
- Adaption to special TRT needs using custom algorithms
- One additional online DQ tool: TRTViewer





Data Quality: ID subsystems ID global / alignment Cooperation of ID subsystems

DQ Defects Database

Outlook

Automatic DQ checks

- TRT relies mainly on standard tools for online and offline DQ
- However there are some special features which are not covered by standard checking algorithms
- Introduced two algorithms tailored to the needs of the TRT DQ assignment
 - Outlier and flatness test Tests a distribution for outliers, removes those and tests the remaining data for flatness Iterative Gaussian fit Finds and fits a Gaussian shaped core in a distribution with non-Gaussian tails
- Might be usable for other Systems as well



Data Quality: ID subsystems ID global / alignment Cooperation of ID subsystems

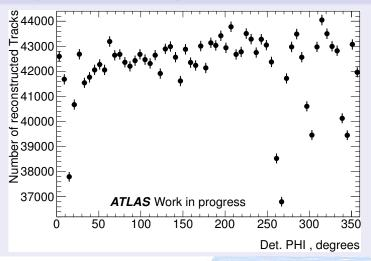
DQ Defects Database

Outlook

Automatic DQ checks

Outlier and flatness test

Example: No of tracks vs. phi





Data Quality: ID subsystems ID global / alignment Cooperation of

DQ Defects Database

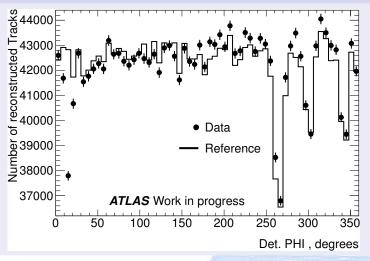
Outlook

Automatic DQ checks

Outlier and flatness test



... scaled to a reference distribution





Data Quality: ID subsystems ID global / alignment Cooperation of ID subsystems

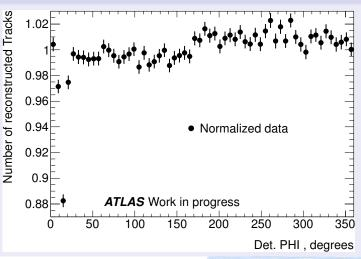
DQ Defects Database

Outlook

Automatic DQ checks

Outlier and flatness test

Data normalized to reference





Data Quality: ID subsystems ID global / alignment Cooperation of ID subsystems

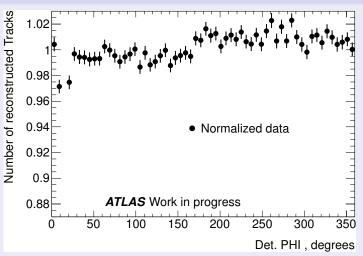
DQ Defects Database

Outlook

Automatic DQ checks

Outlier and flatness test

. . outliers removed





Data Quality: ID subsystems ID global / alignment Cooperation of ID subsystems

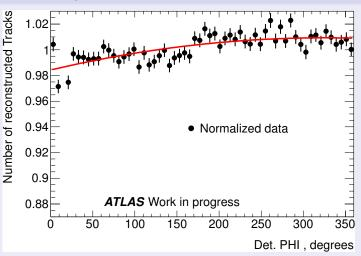
DQ Defects Database

Outlook

Automatic DQ checks

Outlier and flatness test

. . and finally fitted





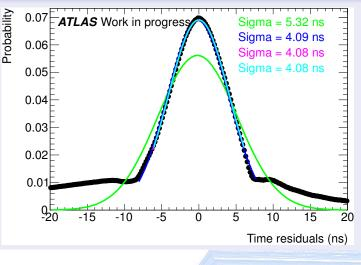
Data Quality: ID subsystems ID global / alignment Cooperation of ID subsystems

DQ Defects Database

Outlook

Automatic DQ checks





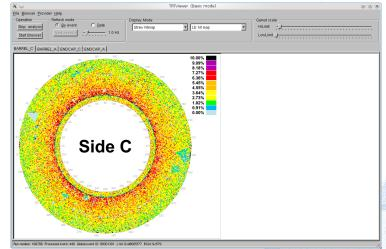


Data Quality: ID subsystems ID global / alignment Cooperation of ID subsystems

DQ Defects Database

Outlook

TRTViewer



- "Topological" representation of single events and monitoring histograms
- Selection of displayed quantity allows for selection of detector property to be monitored (here: Occupancy)



Results from 2010 running DQ tools used by the TRT

Data Quality: ID subsystems

ID global / alignment Cooperation of ID subsystems

DQ Defects Database

Outlook

What does ID global / alignment look at?

- Looks not at detector level but on high level performance
 - Distribution and resolution of combined ID tracks
 - Correct accounting of hardware failures (e.g. disabled SCT RODs) in reconstruction
 - Vertexing
 - Beam spot
- Typical plots: distribution of tracks vs. geometric parameters, invariant masses, position of primary vertices a.s.o.
- Main reason for non-green flags in 2010: Disabled RODs in SCT
- Uses information from subsystems (but in a way not entirely transparent to the subsystem experts)



Results from 2010 running DQ tools used by the TRT

Data Quality: ID subsystems

ID global / alignment Cooperation of ID subsystems

DQ Defects Database

Outlook

ID global from the TRT point of view

 Contact with ID global group only in two cases (happened a few times last year):



Results from 2010 running DQ tools used by the TRT

Data Quality: ID subsystems

ID global / alignment Cooperation of ID subsystems

DQ Defects Database

Outlook

ID global from the TRT point of view

- Contact with ID global group only in two cases (happened a few times last year):
 - ID global to TRT: "There is something strange in one of our distributions which might be related to the TRT, do you see something strange as well?"



Results from 2010 running DQ tools used by the TRT

Data Quality: ID subsystems

ID global / alignment Cooperation of ID subsystems

DQ Defects Database

Outlook

ID global from the TRT point of view

- Contact with ID global group only in two cases (happened a few times last year):
 - ID global to TRT: "There is something strange in one of our distributions which might be related to the TRT, do you see something strange as well?"
 - TRT to ID global: "We see something strange in our distributions and have no idea what's going on. Do you have any ideas?"
- That's all...
- Certainly room for improvement



Results from 2010 running DQ tools used by the TRT

Data Quality: ID subsystems

ID global / alignment Cooperation of ID subsystems

DQ Defects Database

Outlook

Communication between ID global and subsystems

- So far only in case of single problems
- Before preparing this talk I didn't know exactly what ID global was looking at (after one year as TRT DQ expert)
- All groups produce and use their own distributions
- Some of the sub detector problems could've possibly been handled more easily by the global ID monitoring and vice versa
- Plenty of things are done by different people using different methods multiple times

 \Rightarrow Improved communication and more defined responsibilities might help streamlining our day to day tasks!



Results from 2010 running DQ tools used by the TRT


Data Quality: ID subsystems

ID global / alignment Cooperation of ID subsystems

DQ Defects Database

Outlook





HData

Number of LL Barrel hits on track


Reference

sumber of straws with hits on track in time window. Barrel-only

Lopapilit

0.05

Run 167776, 1774/express_express /InnerDetector/TRT/TRTB/hNumSwLLWoT



Run 167776, 1774/express_express /innerDetector/Global/Hits/m_Trk_nTRTLLhits

- More or less identical distribution present in three places
- Differ in selection criteria
- Might be useful, might be not...



Results from 2010 running DQ tools used by the TRT

Data Quality: ID subsystems

ID global / alignment Cooperation of ID subsystems

DQ Defects Database

Outlook

Some examples of ID global DQ plots

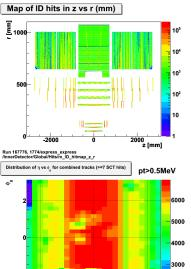
2000

2

0.99

0.985

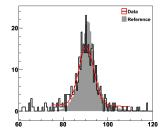
0.98





eff AR matching Sionly to TRT extended track vs n

Z Mass (trks only)



Run 167776, 1774/express_express /InnerDetector/Global/Track/m_COMB_goodSctTrk_eta_phi

Ô

-2

Run 167776, 1774/express_express /innerDetector/IDAlignment_Perf/Z-->mumu/NoTriggerSelection/z-mass_trks



Results from 2010 running DQ tools used by the TRT

Data Quality: ID subsystems

ID global / alignment

Cooperation of ID subsystems

DQ Defects Database

Outlook

ID wide problems

- There were some problems during 2010 data taking which affected the monitoring of all ID subsystems in the same way:
 - IS magnetic field reading incident.
 - ATLAS was running in cosmics mode although having collisions so the reconstruction tried to monitor cosmics from collision tracks.
 - Lots of wrong configurations and other problems when switching to HI running.
- Those were (partially) solved in cooperation. Generally speaking all of them were more or less general problems and not really under the responsibility of any ID subsystem.
- \Rightarrow ID wide DQ collaboration needed! (Kick-started by Lucie)



Results from 2010 running DQ tools used by the TRT

Data Quality: ID subsystems

ID global / alignment

Cooperation of ID subsystems

DQ Defects Database

Outlook

ID DQ cooperation

- So far consisting of the DQ experts of the three subsystems
- Goals:
 - Share information which might be interesting for others as early as possible (atlas-p1-onlinereconstruction)
 - Collect information in one place (https://atlasop.cern.ch/atlaspoint1/twiki/bin/view/Main/IDDQMonitoring)
 - Define a list of people responsible for certain things in the subsystems
 - Coordinate work common to all subsystems, e.g. transitions to new releases
- Collaboration already pretty good during HI transition
- Aiming to get a regular DQ time slot in the ID general meeting
- Next steps: Experts try to gain insight in monitoring of other subsystems to prepare shift merging



Results from 2010 running DQ tools used by the TRT

Data Quality: ID subsystems

ID global / alignment Cooperation of ID subsystems

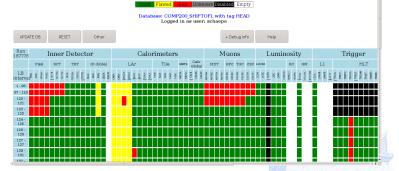
DQ Defects Database

Outlook

Documentation of DQ assessment

Then ...

Data Quality DB Status Browser - Query Results



- Classification of predefined DQ partitions into (only) 3 + 2 states
- If DQ not green, no information of the nature of the problem stored (except a comment string)



Results from 2010 running DQ tools used by the TRT

Data Quality: ID subsystems

ID global / alignment Cooperation of ID subsystems

DQ Defects Database

Outlook

Documentation of DQ assessment

...and now

DQ Defect Entry System	
You are logged in as schaepe	-
ATUS DURCES GODAL SOLENDID. OFF GODAL SOLENDID. OFF GODAL TOOD DAMPING LAP REAL NOTSELIEST LAP REAL NOTSELIEST SCT_SCTB_ORERODOUT	
Consider run	
To submit new entry:	
select checkboxes for the defects in the tree above	
load a run above	
 enter the lumiblocks to upload in the box below enter a comment 	
 add any additional information 	
enter your DQ password then click Submit.	
• then dick submit.	
LBs:	
Comment:	
Defect is: present, absent (set absent only to remove previously entered "present" value)	
Expected recoverable? (leave unset unless you have specific instructions)	

- Each subsystem can define multiple binary "problems"
- Problems can be tolerable or intolerable by going "upwards" towards GRL generation
- Lots of potential but all have to contribute by defining a limited yet significant set of problems



Results from 2010 running DQ tools used by the TRT

Data Quality: ID subsystems

ID global / alignment Cooperation of ID subsystems

DQ Defects Database

Outlook

Outlook

What will this year bring?

- Lots and lots of "green" ID data
- A new "defects database" replacing the color scheme and allowing for more precise classification of Data Quality
- Merging of ACR shifts will most probably happen mid year requiring reworking of DQ tools and work flows
- \Rightarrow Closer collaboration between all ID DQ groups

We reached a level of performance and efficiency where we can start thinking about optimizing our workload

Thanks to Adrian, Thijs and all the ID DQ folks for their input



Results from 2010 running DQ tools used by the TRT


Data Quality: ID subsystems

ID global / alignment Cooperation of ID subsystems

DQ Defects Database

Outlook


Thanks for your attention





TRT DO Tools

Backup





TRT DQ Tools

Readout segmentation

- Lots of different segmentations for different services: LVBoard, HVCell, HVFuse, DTMROC, Module ...
- Here are the ones relevant for monitoring:
 - ASDBLR: Analog frontend chip. Reads 8 Straws
 - DTMROC: Digital frontend chip. Reads 16 Straws
 - Stack/Slice: Barrel and Endcap segmented in 32 phi segments
 - RODs: Each ROD reads half of a Barrel segment (side A or C), in each Endcap 2 RODs read one phi segment 192 RODs in total
 - No modules in the sense the silicons are using
- Readout problems usually at chip or board level, straw level problems cannot be addressed



TRT DQ Tools

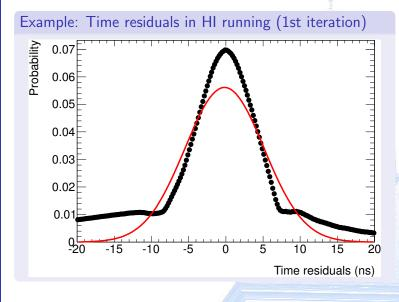
Monitoring Jobs 2010 Version

- 8 Monitoring jobs on **pc-tdq-mon-24/25**
- Infrastructure (MDA, IS, Gatherer) on pc-tdq-mon-14
- 6 Provider run on physics streams (2× Egamma, 2× Muons, JetTauEtmiss, MinBias for pp, 6× bulk for HI). Those are gathered
- 1 Provider runs on L1_RD(0|1)_EMPTY trigger items: Noise monitoring
- 1 Provider runs on L1_RD(0|1)_FILLED trigger items: Beam monitoring
- Sources in /det/trt/TRTMonitoring/athena
- Different sources for beam and regular monitoring
- Configured by RecExOnline_Partition_Online_TRT.py script in /Reconstruction/RecExample/RecExOnline



TRT DQ Tools

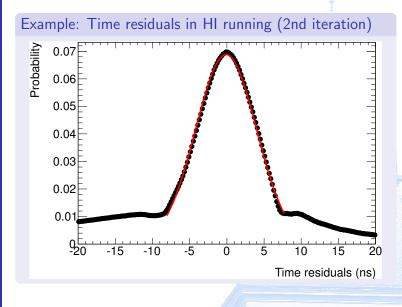
Automatic DQ checks





TRT DQ Tools

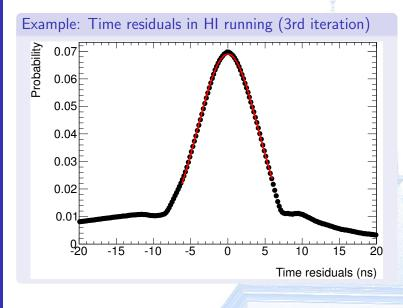
Automatic DQ checks





TRT DQ Tools

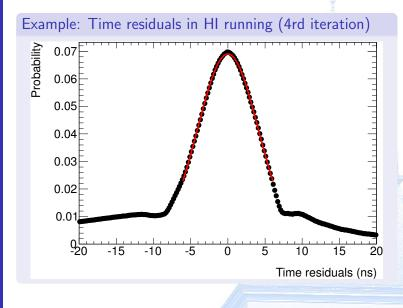
Automatic DQ checks





TRT DQ Tools

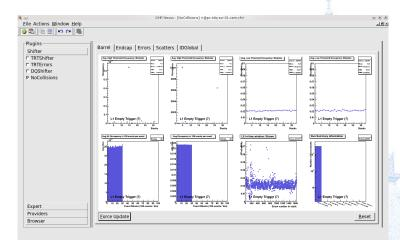
Automatic DQ checks





TRT DQ Tools

OHP







TRT DQ Tools

OHP

- Two different tabs for standby mode and physics running
- Basically only noise occupancy monitoring for standby
- Mainly track related histograms for physics running
- Key distributions: Residuals and number of tracks / hits on tracks
- Configured by /atlas/moncfg/tdaq-03-00-01/trt/ohp/TRTMonitoring.ohp.xml



TRT DQ Tools

DQMD

Inner Detector Luminosity	Calorimeters	Muon Spectrometers	Trigger Systems		Trig Plate			other	
Pix		SCT	o nggar aysanns	TRT	8	IDGloba		Guer	
DQM Tree					<u> </u>	10 GIOPA			
E 🖉 TRT	ass Layout La Hi	rbgrame 🔮 History							
B- TRTEA									
B- 2 TRTB									
 В ТПТЕС В З ТПТЕА_DAQ 									
B O TRTE_DAQ									
B 🕑 TRITEC_DAG									
		TRT_Endcap_A)		TRT_Barrel			TRT_Endcap_C	
			,						
					$1 \downarrow D$				
		XIII	$\times \times $			\sim		THE	
					XUIX				
		Y	1H					X	2-17
		1	THH	HHAM	r v	THH	HHI	1	
		1	AD			$\nabla H \Pi$			
		<u>~</u>		MIXX	() min ()	$\sim H$	MIX	. 🔨	
	H								
		X							
		XHIII			XIII				
		XHIII			<u>HH</u>				



TRT DQ Tools

DQMD

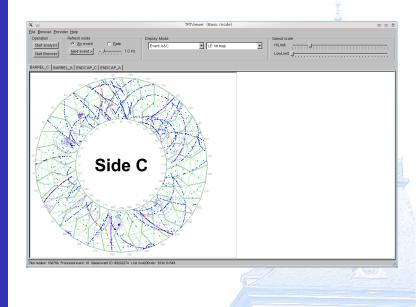
- Two regions for Shifter (73 histograms) and Expert (320 histograms) monitoring
- Expert histograms = chip and straw level noise occupancies
- Global state only from Shifter histograms
- Shifter histograms only active in physics running (fed by gatherer)
- Histograms, checks, references and thresholds configured in oks



TRT DQ Tools

TRTViewer

Single event

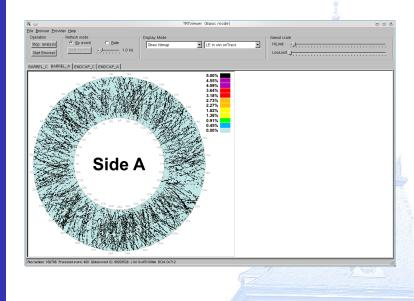




TRT DQ Tools

TRTViewer

Overlay of tracks taken from multiple events

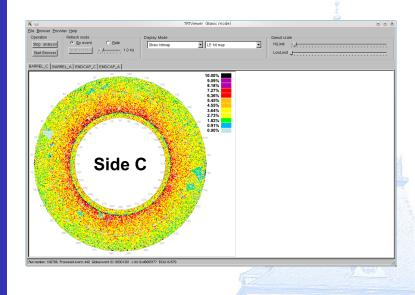




TRT DQ Tools

TRTViewer

Occupancy





TRT DQ Tools

TRTViewer

Time over threshold

